2018 MORTGAGE LOG DATA REPORT

NOVEMBER 1, 2019

S.C. DEPARTMENT OF CONSUMER AFFAIRS

ADMINISTRATOR: CARRI GRUBE LYBARKER 293 GREYSTONE BLVD, SUITE 400 / P.O. BOX 5757 COLUMBIA, SOUTH CAROLINA 29250 803-734-4200 | FAX: (803) 734-4229



TABLE OF CONTENTS

1	INTRODUCTION	PAGE 2
2	 APPLICANT DATA Applicant Gender, <i>Table 1</i> Applications with a Co-applicant, <i>Table 2</i> Co-applicant Gender, <i>Table 3</i> Applicant Race, <i>Table 4</i> Applicant Ethnicity, <i>Table 5</i> 	PAGE 3
3	 APPLICATION DATA Application Action, <i>Table 6</i> Reason for Denial, <i>Table 7</i> 	PAGE 6
4	 PROPERTY DATA Property Type, <i>Table 8</i> Owner-occupancy, <i>Table 9</i> Average Appraised Value of Property, <i>Table 10</i> 	PAGE 8
5	 MORTGAGE LOAN DATA Loan Purpose, <i>Table 11</i> Loan Type, <i>Table 12</i> Rate Type, <i>Table 13</i> Loan Term, <i>Table 14</i> Purchaser Type, <i>Table 15</i> 	PAGE 10
6	 GENERAL DATA OF APPROVED LOANS Average Loan Amount, <i>Table 16</i> Average APR of Loans, <i>Table 17</i> Average Income of Applicant, <i>Table 18</i> Average Credit Score of Applicant, <i>Table 19</i> 	PAGE 13

INTRODUCTION

The 2018 Mortgage Log Analysis Report is made available to the South Carolina Legislature by the South Carolina Department of Consumer Affairs ("Department") in compliance with S.C. Code Ann. Sections 37-22-210(C)(2) and 40-58-65(A). Pursuant to S.C. Code Ann. Section 2-1-230, an electronic version of the report was forwarded to the Office of Legislative Printing, Information and Technology Systems and to the State Library as provided in Section 60-2-30.

The submission of the annual mortgage log report is a requirement of the South Carolina Mortgage Lending Act ("the Act"), which became effective on January 1, 2010. The Act added Chapter 22, "Mortgage Lending," to the Consumer Protection Code, housed in Title 37, and significantly amended Chapter 58, "Licensing of Mortgage Brokers," of Title 40, "Professions and Occupations." These laws require lenders, servicers, and brokers in the mortgage industry to maintain accurate records and report their mortgage data by March 31 of each year.

The mortgage log report analyzes the following data, concerning all mortgage loan applications taken and a credit decision made: the borrower's credit score, term of the loan, annual percentage rate ("APR"), type of rate, and appraised value of the property. The mortgage log report also analyzes data required by the Home Mortgage Disclosure Act ("HMDA"), including the following information: the loan type, property type, purpose of the loan, owner/occupancy status, loan amount, action taken, reason for denial, property location, gross annual income, purchaser of the loan, rate spread, HOEPA status, and lien status as well as the applicant and coapplicant's race, ethnicity, and gender.

This report is based on data received by the Department, in partnership with the Board of Financial Institutions Consumer Finance Division, through June 30, 2019. As of that date, the Department received information from 131,309 mortgage applications taken in 2018. This amount is slightly less than the number of mortgage applications taken in 2017 (135,323) and 2016 (135,748).

For inquiries about the report, please email <u>mortgagelog@scconsumer.gov</u> or contact the Department' Legal Division at 803-734-4200.

APPLICANT DATA

Each mortgage lender, servicer, and broker must report information for mortgage loan applications where a credit decision is made. The collected information includes the applicant's gender, ethnicity, race, and income. The data must be reported for the applicant and for the co-applicant, if there is one.

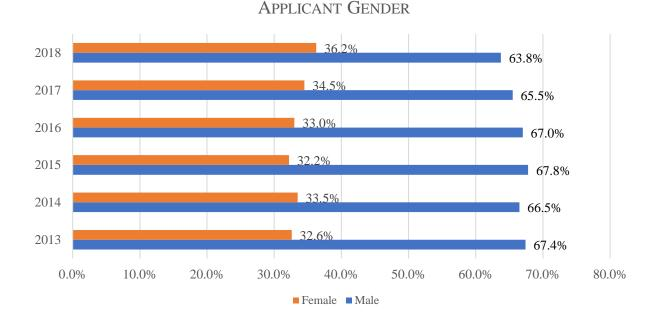
Table 1 and Table 3 indicate the gender of the applicant and co-applicant, respectively.

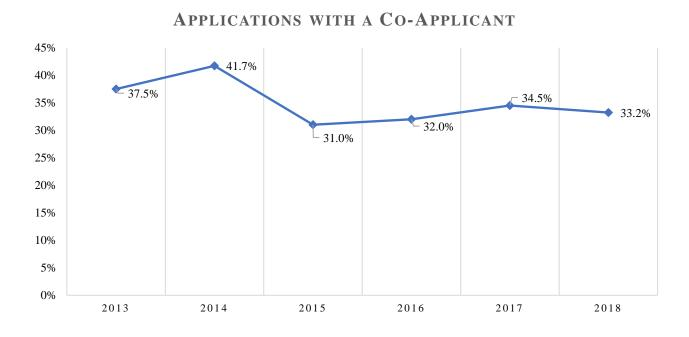
Table 2 indicates the percentage of applications submitted that include a co-applicant.

In Table 4, Applicant Race, the "Other" category includes the following classifications:

- American Indian or Alaska Native,
- Asian, and
- Native Hawaiian or Other Pacific Islander.

Table 5 indicates the percentage of applicants with Hispanic or Latino ethnicity.





Co-Applicant Gender

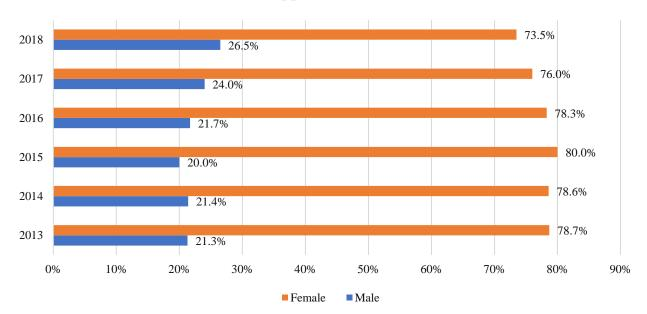
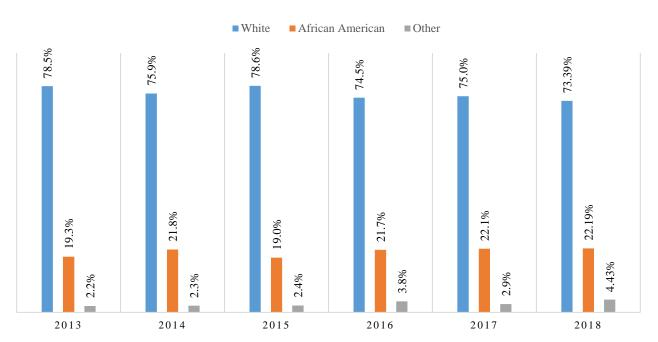
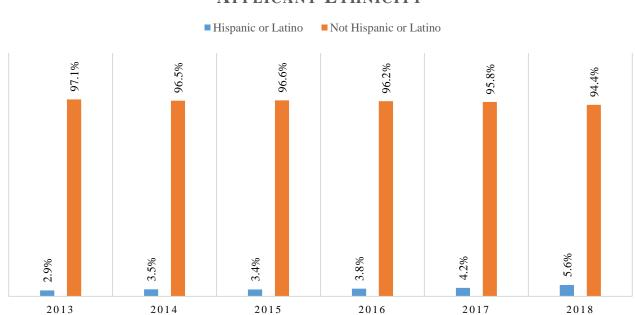


Table 4



APPLICANT RACE

Table 5



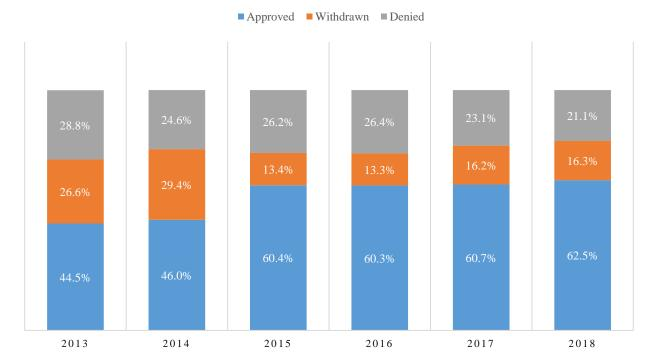
APPLICANT ETHNICITY

APPLICATION DATA

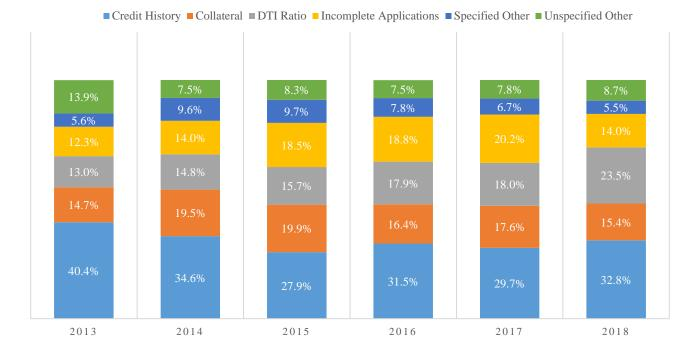
In Table 6, *Application Action*, the graph displays the percentage of applications that were approved, withdrawn by the applicant, or denied. The graph does not display the percentage of loans purchased by an institution.

Table 7, *Reason for Denial*, displays the reasons for application denials, including credit history, collateral, debt-to-income ratio, incomplete applications, specified other, and unspecified other. The term "Specified Other" includes employment history, insufficient cash (for down payment or closing costs), mortgage insurance denied, and unverifiable income.

Table 6



APPLICATION ACTION



REASON FOR DENIAL

2018 MORTGAGE LOG ANALYSIS REPORT

PROPERTY DATA

In Table 8, *Property Type*, the chart refers to whether the loan or application was taken to purchase a one-to-four family dwelling ("1 to 4 Family Units"), manufactured housing, or a multifamily dwelling. Loans for individual condominium units were included in the data for one-to-four family dwelling.

Table 9, *Owner-Occupancy*, indicates whether the loan application's designated property will be the owner's principal dwelling. "Owner-Occupied" means that the designated property will be the owner's principal dwelling. "Not Owner-Occupied" means that the property will be used as a second home, vacation home, or rental property rather than a principal dwelling.

Table 10, *Average Appraised Value of Collateral*, indicates the average value of the property relied on that secures the loan.

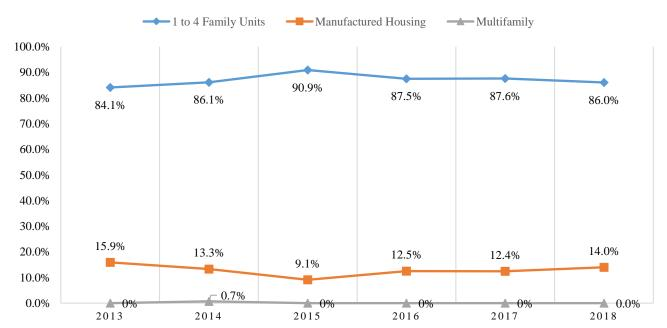


Table 8

PROPERTY TYPE

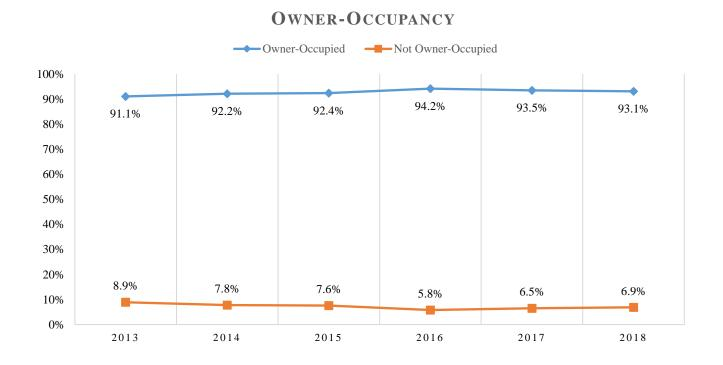
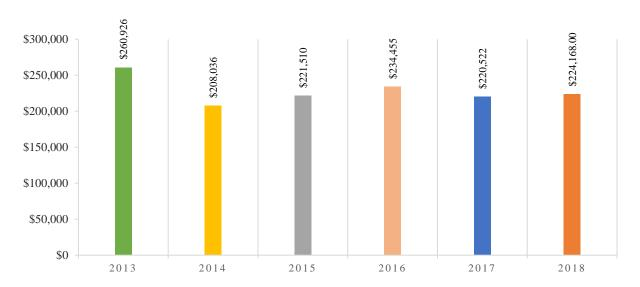


Table 10





MORTGAGE LOAN DATA

In Table 11, *Loan Purpose*, indicates whether the transaction is for home purchase, home improvement, or refinancing.

In Table 12, *Loan Type*, the chart refers to Conventional, FHA-insured (Federal Housing Administration), VA-guaranteed (Veterans Administration), and FSA/RHS-guaranteed (Farm Service Agency or Rural Housing Service). The term "Conventional" refers to any loan other than FHA, VA, FSA, or RHS loans.

In Table 13, *Rate Type*, indicates whether the transaction is a fixed-rate mortgage, adjustable rate mortgage, hybrid rate mortgage, or a reverse mortgage.

In Table 14, *Loan Term*, indicates the number of months after which the legal obligation will mature or terminate.

Table 15, *Purchaser Type*, shows the purchaser of the mortgage loan within the calendar year.

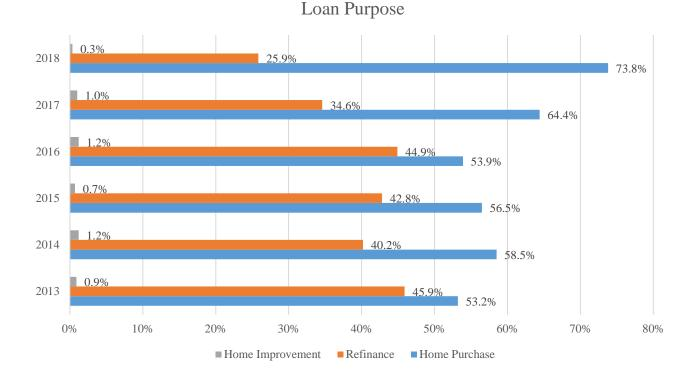
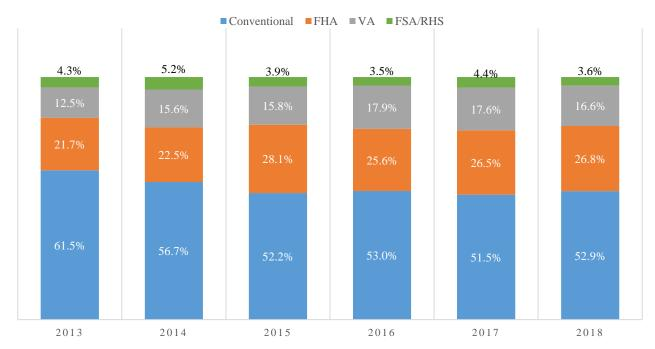


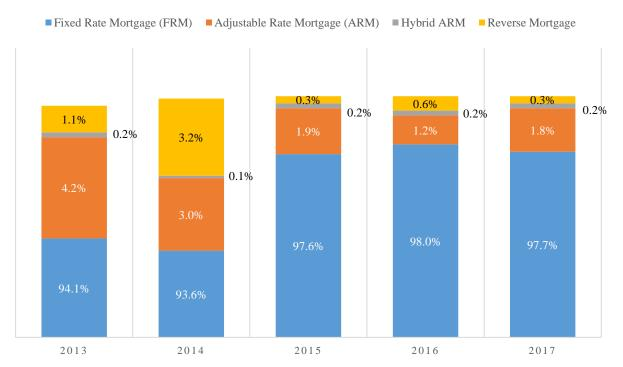
Table 11

Table 12



LOAN TYPE

RATE TYPE



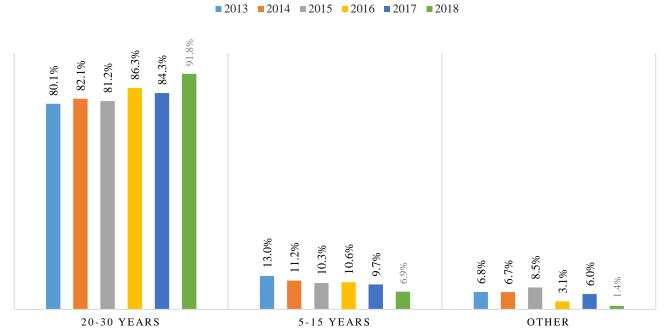
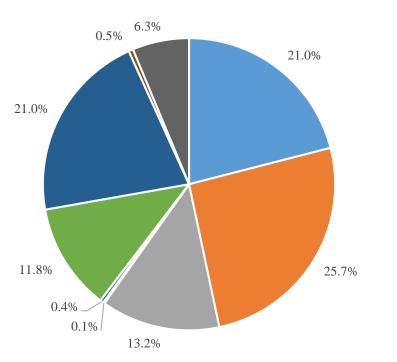





Table 15



Loan Purchaser Type



GENERAL DATA OF APPROVED LOANS

In Tables 16-19, Average Loan Amount, Average APR of Loans, Average Income of Applicant, and Average Credit Score of Applicant, the charts only include data for applicants approved for a mortgage loan.

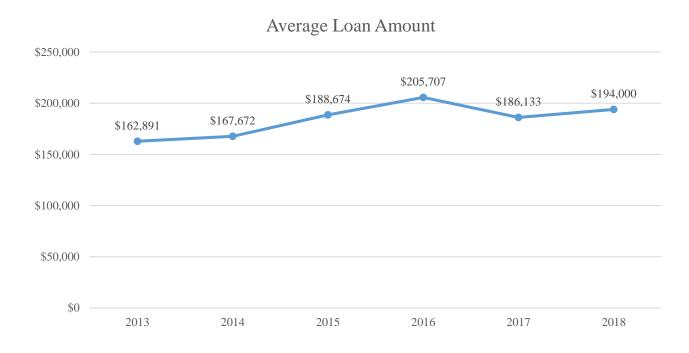


Table 17

AVERAGE APR

